# .vesta

# Simple, Straight Forward Ergonomics and Functionality







## **Standard Features**





Die Cast Aluminum Base





75mm HD Casters

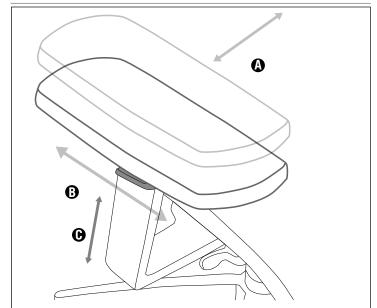
## Adjustable Headrest



Standard on Vesta Models 3080 & 3085.

Vesta's three way adjustable headrest is upholstered in mesh matching the back of the chair. Adjustments include height, depth and rotational pivot.

## A30 Arm Adjustment



## Width Adjustme

Activate rear interior button to shift pad inward or outward. Allows adjustment to accomodate users of different size and stature.

### **(3**

Forward Depth Adjustment

Activate forward interior button to move pad forward or backward. Allows adjustment to minimize contact with work surfaces.

### **G**

Height Adiustme

Lever located at outer side of pad activated by pulling up with fingertips and moving freely to appropriate height.

## **Control Functions**





Advanced Synchro Tilt - 4 paddle

A Pneumatic Lift

Seat height adjustment

Tilt Tension Control Lever
Adjust for firm or soft recline

Back Angle Adjustment Lever
Adjusts back angle for individual
user. Choose from thirteen locking
positions or free float

Forward Tilt Adjustment
Adjust seat angle independent
of back. Forward tilt offers
ergonomically correct tasking

posture

Integrated Seat Slider
Adjust seat depth in 2.5" range to accomodate individual user









#### **Features**

- Vesta's ergonomic design fits well in all managerial and executive applications.
- High quality woven mesh on both seat and back molds to every user's body providing tailored support.
- Models 3065 & 3085 feature high resilient molded foam seat upholstered in fabric or leather.
- Available with A30 four way adjustable arms which offer highest degree of ergonomic adjustment. Arms are height adjustable. The A30 pads swivel, pivot forward & rearward and shift inward or outward for width adjustment. A29 & A29 pads feature only height adjustment
- High-back models 3080 & 3085 feature a three way adjustable headrest which rotates up or down and provides height & depth adjustment.
- Vesta's integrated seat slider is a standard feature and provides 2.5" of seat depth adjustment. The side mounted location provides the user easy access to the activation lever.
- Synchro tilt control features a 2:1 back to seat tilt ratio. Control features thirteen position multi-lock with built in safety lock return. Also provides reduced rise of front seat edge when reclining.
- Waterfall seat front promotes great circulation and good health.
- Choose from over 1,000 textiles offered by Momentum, Maharam, CF Stinson and 9 to 5 Signature®. In the rare case we don't have what you're looking for we'll upholster your chair in any fabric provided to us!
- Lifetime warranty on all structural and mechanical components. Mesh, fabric and foam are warranted against wear through and deterioration for five years.
- Quick Ship! Vesta ships in 48 hours in all mesh colors, grade A fabrics and a wide selection of leathers. Fabric grades B and higher ship in as few as five business



seating

3211 Jack Northrop Avenue Hawthorne, CA 90250 Phone: 888-925-SEAT Fax: 866-925-SEAT sales@9to5seating.com www.9to5seating.com

#### **Statement of Line**

#### Vesta Mid-Back 3060/3065



	Overall Width	27.5	Seat Height	17.0 - 22.0
	Overall Depth	24.0	Back Width	19.5
	Overall Height	42.0 - 47.0	Back Height	23.5
	Seat Width	20.0	COM	1.0 yds (306
	Seat Depth	17.5 - 20.0	Weight	55.2 lbs

#### Vesta High-Back 3080/3085





Overall Width	27.5	Seat Height	17.0 - 22
Overall Depth	24.0	Back Width	19.5
Overall Height	50.5 - 55.5	Back Height	23.5
Seat Width	20.0	COM	1.0 yds (
Seat Depth	17.5 - 20.0	Weight	59.0 lbs

#### Frame Finishes


CF - Chrome Frame









## **Mesh Options**







Silver - M13

## **Leather Options**



L3



BLACK - L31 SANDSTONE - L40 MOCHA - L41

NAVY - L45





TAUPE - L42



SADDLE - L43

GREEN - L46 BURGUNDY - L47 WHITE - L48