

Introducing...

## THE COMPREHENSIVE ••• FOCUS FAMILY



# COMPLETE FAMILY. •••



Our Focus family of chairs creates camaraderie within any setting, whether around a conference table, in a healthcare office or at an educational facility. With a transitional design, the Focus task stool will take success to new heights, allowing for limitless mobility. Focus Work will help achieve boundless potential, making this choice a strategic decision. Just imagine the possibilities.



## FOCUS ON FUNCTIONALITY.

Sophisticated styling, unique, tasteful accents and signature integrated lumbar support make Focus the perfect chair for superior long-term comfort in a wide variety of work styles and purposes.



### FOCUS EXECUTIVE

With its aluminum accents, European styling and upgraded features, Focus Executive is the perfect seating option for managers, executives and conference spaces. Customize Focus Executive with an upholstered back, various arm options and an enhanced synchro mechanism, creating a chair that's worthy of the most successful executive.



UPHOLSTERY: Greenhides Sierra White // Adjustable Arms // FRAME: Polished Aluminum // Highback, Mesh



UPHOLSTERY: Greenhides Rally Black // Adjustable Arms // FRAME: Polished Aluminum // Highback, Upholstered Pad Back



### FOCUS WORK

Combining outstanding ergonomics, exceptional comfort and a stylish aesthetic, the top-selling Focus Work is the core of the Focus seating family. Available with a full range of options, including mid and high-back variations, silver or black frames, plus a full range of arm and adjustable mechanism options, Focus Work is the ingenious solution to any range of office, conference or specialty spaces.



UPHOLSTERY: Maharam Basics Neon // Adjustable Arms // FRAME: Brushed Aluminum // Highback, Mesh



UPHOLSTERY: Greenhides Rally Black// Adjustable Arms // FRAME: Black // Midback, Upholstered Pad Back



## FOCUS SIDE

A versatile, high-performance guest seating option, the Focus Side chair combines the elegant design and remarkable comfort of the Focus Work chair with the convenience of a multipurpose chair. Select from a silver or black frame and add arms, casters or a tablet to create the perfect chair for any corporate, educational or institutional application.







## FEATURES & SPECIFICATIONS





WORK



Midback







Executive Highback



**Fixed Arm** 



Adjustable Arm



Executive Adjustable Arm



Silver Frame





**Black Frame** 




TASK STOOL





Mesh Back

Plastic Back





Black Mesh

Slate Mesh



Brushed Aluminum

Black





SIDE



Upholstered Pad Back





Sand Mesh





Polished Aluminum



## ERGONOMICS AND SUPPORT



## ADJUSTABLE LUMBAR



Optional Adjustable Lumbar Support for increased ergonomics and comfort |

> Molded seat foam for ultimate short term and long lasting comfort

> > Seat Slider

- The tilt lock offers a back lock feature to ensure correct postur and support

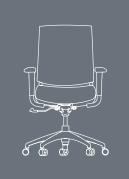
Waterfall Seat

## FOCUS®

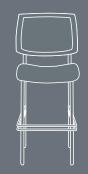
### MODELS











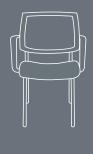
Executive

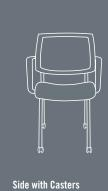
Work Midback

Work Highback

Work Stool Midback S1







Side

**PRODUCT DIMENSIONS** in inches

	EXECUTIVE	WORK MIDBACK	WORK HIGHBACK	TASK STOOL	CAFE STOOL	SIDE	SIDE W/CASTERS
	no.5624	no.5622	no.5623	no.5622 \$1	no.5651 S2	no.5651	no.5641
OVERALL WIDTH ARMLESS					20.5	20.5	20.5
OVERALL WIDTH WITH ARMS					24.5		24.5
OVERALL DEPTH	28.25						
	39.5				46.5		
	18.5			18.5	18.5		18.5

SitOnIt • Seating

for more information please visit us at www.sitonit.net

n tel (888) 274.8664 fax (714) 995.4855 sales@sitonit.net 6415 Katella Avenue Cypress, CA 90630 Printed in the USA. Form No. C165 12K 09/12 SitOnit and Focus are registered trademarks of Exemplis Corporation. All other trademarks are property of their respective owners. © 2012 Exemplis Corporation.

